SIEMENS

Data sheet 3RT2036-1AF00



power contactor, AC-3e/AC-3, 51 A, 22 kW / 400 V, 3-pole, 110 V AC, 50 Hz, auxiliary contacts: 1 NO + 1 NC, screw terminal, size: S2 $\,$

product brand name	SIRIUS
product designation	Power contactor
product type designation	3RT2
General technical data	
size of contactor	S2
product extension	
 function module for communication 	No
auxiliary switch	Yes
power loss [W] for rated value of the current	
 at AC in hot operating state 	12 W
 at AC in hot operating state per pole 	4 W
without load current share typical	6 W
type of calculation of power loss depending on pole	quadratic
insulation voltage	
 of main circuit with degree of pollution 3 rated value 	690 V
of auxiliary circuit with degree of pollution 3 rated value	690 V
surge voltage resistance	
 of main circuit rated value 	6 kV
of auxiliary circuit rated value	6 kV
maximum permissible voltage for protective separation between coil and main contacts according to EN 60947-1	400 V
shock resistance at rectangular impulse	
• at AC	11.8g / 5 ms, 7.4g / 10 ms
shock resistance with sine pulse	
• at AC	18.5g / 5 ms, 11.6g / 10 ms
mechanical service life (operating cycles)	
 of contactor typical 	10 000 000
 of the contactor with added electronically optimized auxiliary switch block typical 	5 000 000
of the contactor with added auxiliary switch block typical	10 000 000
reference code according to IEC 81346-2	Q
Substance Prohibitance (Date)	10/01/2014
Weight	0.991 kg
Ambient conditions	
installation altitude at height above sea level maximum	2 000 m
ambient temperature	
 during operation 	-25 +60 °C
during storage	-55 +80 °C
relative humidity minimum	10 %
relative humidity at 55 °C according to IEC 60068-2-30 maximum	95 %

Environmental Product Declaration(EPD) Year Global variating potential (CO2 ce) during manufacturing 24.11 kg 26.54 variating potential (CO2 ce) during generation 23.53 kg 26.54 variating potential (CO2 ce) during generation 23.53 kg 26.54 variating potential (CO2 ce) during generation 23.53 kg 26.54 variating potential (CO2 ce) during generation 23.54 kg 26.54 variating potential (CO2 ce) during generation 23.54 variation 23.55 variation 23.55 variation 23.55 variation 23.55	Environmental footprint	
global warming potential (CO2 eq) duting manufacturing		Yes
global warming potential [CO22 et a) during manufacturing 4.11 king global warming potential [CO22 et a] after end of life -0.635 kg		
global warming potential (COZ eq) during operation 233 kg 0,855 kg Main circuit		T. Control of the con
Number of poles for main current circuit 3		Š
Description of NO Contacts for main contacts 3		•
Description of NO Contacts for main contacts 3	number of poles for main current circuit	3
• at AC-3e rated value maximum • at AC-3 if 400 V at ambient temperature 40 °C rated value • at AC-1 4 400 V at ambient temperature 40 °C rated value — up to 690 V at ambient temperature 60 °C rated value — up to 690 V at ambient temperature 60 °C rated value • at AC-3 — at 400 V rated value • at AC-3 — at 400 V rated value • at AC-9 — at 690 V rated value — up to 500 V for current peak value n=20 rated value — up to 500 V for current peak value n=20 rated value — up to 500 V for current peak value n=20 rated value — up to 690 V for current peak value n=20 rated value — up to 600 V for current peak value n=30 rated value — up to 500 V for current peak value n=30 rated value — up to 500 V for current peak value n=30 rated value — up to 500 V for current peak value n=30 rated value — up to 500 V for current peak value n=30 rated value — up to 500 V for current peak value n=30 rated value — up to 500 V for current peak value n=30 rated value — up to 500 V for current peak value n=30 rated value — up to 500 V for current peak value n=30 rated value — up to 500 V for current peak value n=30 rated value — up to 500 V for current peak value n=30 rated value — up to 500 V for current peak value n=30 rated value — up to 500 V for current peak value n=30 rated value — up to 500 V for current peak value n=30 rated value — at 600 V rated value • at 600 V rated value — at 600 V rated value — at 600 V rated value — at 600 V rat		
operational current	at AC-3 rated value maximum	690 V
at AC-1 at 400 V at ambient temperature 40 °C rated value at AC-1 — up to 690 V at ambient temperature 40 °C rated value — up to 690 V at ambient temperature 60 °C rated value — up to 690 V at ambient temperature 60 °C rated value at AC-3 — at 400 V rated value — at 590 V rated value — at 690 V rated value — at 600 V rated value — at 600 V rated value — at 600 V rated value — at AC-3 au to 690 V rated value — at AC-3 au to 690 V rated value — at AC-3 au to 690 V rated value — at AC-3 au to 690 V rated value — at AC-3 au for current peak value n=20 rated value — at AC-3 au for current peak value n=20 rated value — up to 590 V for current peak value n=20 rated value — up to 690 V for current peak value n=20 rated value — up to 690 V for current peak value n=20 rated value — up to 590 V for current peak value n=30 rated value — up to 590 V for current peak value n=30 rated value — up to 590 V for current peak value n=30 rated value — up to 590 V for current peak value n=30 rated value — up to 590 V for current peak value n=30 rated value — up to 590 V for current peak value n=30 rated value — up to 590 V for current peak value n=30 rated value — up to 590 V for current peak value n=30 rated value — up to 590 V for current peak value n=30 rated value — up to 590 V for current peak value n=30 rated value — up to 590 V for current peak value n=30 rated value — up to 590 V for current peak value n=30 rated value — up to 590 V for current peak value n=30 rated value — up to 590 V for current peak value n=30 rated value — at 690 V rated value — at 690 V rated value — at 690 V ra	 at AC-3e rated value maximum 	690 V
value	operational current	
value	value	70 A
value ■ at AC-3 — at 400 V rated value — at 500 V rated value — at 690 V rated value ■ at AC-3e — at 400 V rated value ■ at AC-3e — at 400 V rated value — at 690 V rated value ■ at AC-3e — at 400 V rated value ■ at AC-4 at 400 V rated value ■ at AC-4 at 400 V rated value ■ at AC-5 au to 690 V rated value ■ at AC-5 au to 690 V rated value ■ at AC-5 au to 690 V rated value ■ at AC-5 au to 690 V rated value ■ at AC-5 au to 690 V rated value — up to 400 V for current peak value n=20 rated value — up to 500 V for current peak value n=20 rated value — up to 500 V for current peak value n=20 rated value — up to 500 V for current peak value n=20 rated value — up to 500 V for current peak value n=30 rated value — up to 500 V for current peak value n=30 rated value — up to 500 V for current peak value n=30 rated value — up to 500 V for current peak value n=30 rated value — up to 500 V for current peak value n=30 rated value — up to 500 V for current peak value n=30 rated value — up to 500 V for current peak value n=30 rated value — up to 500 V for current peak value n=30 rated value — up to 500 V for current peak value n=30 rated value — up to 500 V for current peak value n=30 rated value — at 600 V rated value — at 400 V rated value — at 24 V rated value — at 24 V rated value — at 200	— up to 690 V at ambient temperature 40 °C rated	70 A
at 400 V rated value 51 A at 500 V rated value 51 A at 690 V rated value 41 A at 690 V rated value 41 A at 690 V rated value 41 A at 600 V rated value 41 A at AC-5a up to 690 V rated value 41.5 A at AC-5a up to 690 V for current peak value n=20 rated value up to 230 V for current peak value n=20 rated value up to 500 V for current peak value n=20 rated value up to 500 V for current peak value n=20 rated value up to 500 V for current peak value n=20 rated value up to 500 V for current peak value n=30 rated value up to 500 V for current peak value n=30 rated value up to 500 V for current peak value n=30 rated value up to 500 V for current peak value n=30 rated value up to 500 V for current peak value n=30 rated value up to 500 V for current peak value n=30 rated value up to 500 V for current peak value n=30 rated value up to 500 V for current peak value n=30 rated value up to 500 V for current peak value n=30 rated value up to 500 V for current peak value n=30 rated value up to 500 V for current peak value n=30 rated value up to 500 V for current peak value n=30 rated value up to 500 V for current peak value n=30 rated value up to 500 V for current peak value n=30 rated value up to 500 V for current peak value n=30 rated value up to 500 V for current peak value n=30 rated value up to 500 V for current peak value n=30 rated value up to 500 V for current peak value n=30 rated value up to 500 V for current peak value up to 500 V for c	·	60 A
- at 500 V rated value - at 600 V rated value - 24 A - 25	• at AC-3	
at AG-3e — at 400 V rated value — at 500 V rated value — at 500 V rated value — at 690 V rated value — at AC-5a up to 690 V rated value — at AC-5a up to 690 V rated value — at AC-5a up to 690 V rated value — at AC-5a up to 500 V for current peak value n=20 rated value — up to 500 V for current peak value n=20 rated value — up to 500 V for current peak value n=20 rated value — up to 500 V for current peak value n=20 rated value — up to 500 V for current peak value n=20 rated value — up to 500 V for current peak value n=20 rated value — up to 400 V for current peak value n=20 rated value — up to 500 V for current peak value n=30 rated value — up to 500 V for current peak value n=30 rated value — up to 500 V for current peak value n=30 rated value — up to 500 V for current peak value n=30 rated value — up to 500 V for current peak value n=30 rated value — up to 500 V for current peak value n=30 rated value — up to 500 V for current peak value n=30 rated value — up to 500 V for current peak value n=30 rated value — up to 500 V for current peak value n=30 rated value — up to 500 V for current peak value n=30 rated value — up to 500 V for current peak value n=30 rated value — up to 500 V for current peak value n=30 rated value — up to 500 V for current peak value n=30 rated value — at 400 V rated value • at 100 V rated value • at 100 V rated value — at 24 V rated value — at 600 V rated value —	— at 400 V rated value	51 A
	— at 500 V rated value	51 A
at 400 V rated value at 500 V rated value at 600 V rated value at 1AC-5a up to 230 V for current peak value n=20 rated value up to 500 V for current peak value n=20 rated value up to 500 V for current peak value n=20 rated value up to 690 V for current peak value n=20 rated value up to 690 V for current peak value n=20 rated value up to 690 V for current peak value n=30 rated value up to 500 V for current peak value n=30 rated value up to 500 V for current peak value n=30 rated value up to 500 V for current peak value n=30 rated value up to 500 V for current peak value n=30 rated value up to 500 V for current peak value n=30 rated value up to 690 V for		24 A
	• at AC-3e	
at AC-4 at 400 V rated value at AC-5a up to 690 V rated value at AC-5a up to 690 V rated value at AC-5a up to 690 V rated value at AC-5a — up to 230 V for current peak value n=20 rated value — up to 400 V for current peak value n=20 rated value — up to 500 V for current peak value n=20 rated value — up to 500 V for current peak value n=20 rated value — up to 500 V for current peak value n=20 rated value — up to 500 V for current peak value n=30 rated value — up to 230 V for current peak value n=30 rated value — up to 500 V for current peak value n=30 rated value — up to 500 V for current peak value n=30 rated value — up to 500 V for current peak value n=30 rated value — up to 500 V for current peak value n=30 rated value — up to 500 V for current peak value n=30 rated value — up to 500 V for current peak value n=30 rated value — up to 600 V for current peak value n=30 rated value — up to 600 V for current peak value n=30 rated value — up to 600 V for current peak value n=30 rated value — up to 600 V for current peak value n=30 rated value — up to 600 V for current peak value n=30 rated value — at 600 V rated value — at 600 V rated value — at 24 V rated value — at 24 V rated value — at 24 V rated value — at 22 V rated value — at 22 V rated value — at 440 V rated value — at 440 V rated value — at 24 V rated value — at 440 V rated value		
at AC-4 at 400 V rated value at AC-5a up to 690 V rated value at AC-5a up to 690 V rated value at AC-6a at AC-6a at AC-6a au pto 230 V for current peak value n=20 rated value au pto 500 V for current peak value n=20 rated value au pto 500 V for current peak value n=20 rated value au pto 500 V for current peak value n=20 rated value au pto 500 V for current peak value n=20 rated value au pto 500 V for current peak value n=20 rated value au pto 230 V for current peak value n=30 rated value au pto 500 V for current peak value n=30 rated value au pto 500 V for current peak value n=30 rated value au pto 500 V for current peak value n=30 rated value au pto 500 V for current peak value n=30 rated value au pto 500 V for current peak value n=30 rated value au pto 500 V for current peak value n=30 rated value au pto 500 V for current peak value n=30 rated value au pto 500 V for current peak value n=30 rated value au pto 500 V for current peak value n=30 rated value au pto 500 V for current peak value n=30 rated value au pto 500 V for current peak value n=30 rated value au ta 400 V rated value au ta 20 V rated value au ta 20 V rated value au ta 440 V rated value au		
■ at AC-5a up to 690 V rated value ■ at AC-5b up to 400 V rated value ■ at AC-6a — up to 230 V for current peak value n=20 rated value — up to 400 V for current peak value n=20 rated value — up to 690 V for current peak value n=20 rated value — up to 690 V for current peak value n=20 rated value ■ at AC-6a — up to 230 V for current peak value n=20 rated value ■ at AC-6a — up to 230 V for current peak value n=30 rated value ● at AC-6a — up to 230 V for current peak value n=30 rated value — up to 400 V for current peak value n=30 rated value — up to 500 V for current peak value n=30 rated value — up to 690 V for current peak value n=30 rated value — up to 690 V for current peak value n=30 rated value — up to 690 V for current peak value n=30 rated value — up to 690 V for current peak value n=30 rated value — up to 690 V for current peak value n=30 rated value — at 400 V rated value ■ at 400 V rated value ■ at 400 V rated value ■ at 1 current path at DC-1 — at 24 V rated value — at 110 V rated value — at 220 V rated value — at 24 V rated value — at 25 A ■ at 440 V rated value — at 220 V rated value — at 240 V rated value — at		
at AC-5b up to 400 V rated value at AC-6a — up to 230 V for current peak value n=20 rated value — up to 500 V for current peak value n=20 rated value — up to 500 V for current peak value n=20 rated value — up to 690 V for current peak value n=20 rated value — up to 690 V for current peak value n=30 rated value — up to 230 V for current peak value n=30 rated value — up to 500 V for current peak value n=30 rated value — up to 500 V for current peak value n=30 rated value — up to 690 V for current peak value n=30 rated value — up to 690 V for current peak value n=30 rated value — up to 690 V for current peak value n=30 rated value — up to 690 V for current peak value n=30 rated value — up to 690 V for current peak value n=30 rated value — up to 690 V for current peak value n=30 rated value — up to 690 V for current peak value n=30 rated value — up to 690 V for current peak value n=30 rated value — up to 690 V for current peak value n=30 rated value — up to 690 V for current peak value n=30 rated value — at 460 V rated value — at 660 V rated value — at 110 V rated value — at 24 V rated value — at 24 V rated value — at 600 V rated value — at 24 V rated value — at 600 V rated value — at 24 V rated value — at 20 V rated value		
at AC-6a — up to 230 V for current peak value n=20 rated value — up to 400 V for current peak value n=20 rated value — up to 500 V for current peak value n=20 rated value — up to 690 V for current peak value n=20 rated value • at AC-6a — up to 230 V for current peak value n=30 rated value • at AC-6a — up to 400 V for current peak value n=30 rated value — up to 500 V for current peak value n=30 rated value — up to 500 V for current peak value n=30 rated value — up to 690 V for current peak value n=30 rated value — up to 690 V for current peak value n=30 rated value — up to 690 V for current peak value n=30 rated value — up to 690 V for current peak value n=30 rated value — up to 690 V for current peak value n=30 rated value — operational current for approx. 200000 operating cycles at AC-4 • at 400 V rated value • at 690 V rated value • at 1 current path at DC-1 — at 24 V rated value — at 60 V rated value — at 110 V rated value — at 220 V rated value — at 600 V	-	
up to 230 V for current peak value n=20 rated value up to 400 V for current peak value n=20 rated value up to 500 V for current peak value n=20 rated value up to 690 V for current peak value n=20 rated value up to 230 V for current peak value n=30 rated value up to 230 V for current peak value n=30 rated value up to 500 V for current peak value n=30 rated value up to 500 V for current peak value n=30 rated value up to 690 V for current peak value n=30 rated value up to 690 V for current peak value n=30 rated value up to 690 V for current peak value n=30 rated value up to 690 V for current peak value n=30 rated value up to 690 V for current peak value n=30 rated value up to 690 V for current peak value n=30 rated value up to 690 V for current peak value n=30 rated value up to 690 V for current peak value n=30 rated value at 400 V rated value at 400 V rated value at 600 V rated value at 24 V rated value at 60 V rated value at 600 V rated value	-	41.5 A
up to 400 V for current peak value n=20 rated value up to 500 V for current peak value n=20 rated value up to 690 V for current peak value n=20 rated value at AC-8a up to 230 V for current peak value n=30 rated value up to 400 V for current peak value n=30 rated value up to 500 V for current peak value n=30 rated value up to 500 V for current peak value n=30 rated value up to 690 V for current peak value n=30 rated value up to 690 V for current peak value n=30 rated value up to 690 V for current peak value n=30 rated value		42.2 A
up to 500 V for current peak value n=20 rated value up to 690 V for current peak value n=20 rated value up to 690 V for current peak value n=30 rated value up to 400 V for current peak value n=30 rated value up to 500 V for current peak value n=30 rated value up to 500 V for current peak value n=30 rated value up to 690 V for current peak value n=30 rated value up to 690 V for current peak value n=30 rated value up to 690 V for current peak value n=30 rated value up to 690 V for current peak value n=30 rated value		
- up to 690 V for current peak value n=20 rated value • at AC-6a - up to 230 V for current peak value n=30 rated value - up to 500 V for current peak value n=30 rated value - up to 690 V for current peak value n=30 rated value 28.8 A - up to 690 V for current peak value n=30 rated value 28.8 A - up to 690 V for current peak value n=30 rated value 28.8 A - up to 690 V for current peak value n=30 rated value 29.8 A minimum cross-section in main circuit at maximum AC-1 rated value 29.8 A 20.8 A 20.9 A 20.8 A 20.9 A 20.8 A 20.9 A 20.8 A 20.9 A 20.8 A 20.9 A 20.8 A 20.9 A 20.8 A 20.9 A 20.8		
• at AC-6a — up to 230 V for current peak value n=30 rated value — up to 400 V for current peak value n=30 rated value — up to 500 V for current peak value n=30 rated value — up to 500 V for current peak value n=30 rated value — up to 690 V for current peak value n=30 rated value — up to 690 V for current peak value n=30 rated value minimum cross-section in main circuit at maximum AC-1 rated value operational current for approx. 200000 operating cycles at AC-4 • at 400 V rated value • at 690 V rated value • at 10 urrent path at DC-1 — at 24 V rated value — at 60 V rated value - at 110 V rated value - at 220 V rated value - at 440 V rated value - at 440 V rated value - at 440 V rated value - at 600 V rated value - at 220 V rated value - at 60 V		
	·	
- up to 400 V for current peak value n=30 rated value - up to 500 V for current peak value n=30 rated value - up to 690 V for current peak value n=30 rated value minimum cross-section in main circuit at maximum AC-1 rated value operational current for approx. 200000 operating cycles at AC-4 • at 400 V rated value • at 690 V rated value • at 690 V rated value • at 1 current path at DC-1 - at 24 V rated value - at 60 V rated value - at 60 V rated value - at 400 V rated value - at 440 V rated value - at 600 V rated value - at 24 V rated value - at 600 V rated value - at 24 V rated value - at 25 mm² 24 A 25 mm² 24 A 25 mm² 26 A 27 A 28 A 29 A 29 A 20 A 29 A 20 A 21 A 22 A 23 A 24 A 25 A 26 A 27 A 28 A 29 A 20		28.8 A
up to 500 V for current peak value n=30 rated value up to 690 V for current peak value n=30 rated value minimum cross-section in main circuit at maximum AC-1 rated value operational current for approx. 200000 operating cycles at AC-4 • at 400 V rated value • at 690 V rated value operational current • at 1 current path at DC-1 at 24 V rated value at 60 V rated value at 110 V rated value at 440 V rated value at 600 V rated value at 60		
— up to 690 V for current peak value n=30 rated value minimum cross-section in main circuit at maximum AC-1 rated value operational current for approx. 200000 operating cycles at AC-4 • at 400 V rated value • at 690 V rated value operational current • at 1 current path at DC-1 — at 24 V rated value — at 60 V rated value — at 110 V rated value — at 440 V rated value — at 440 V rated value — at 440 V rated value — at 600 V rated value • with 2 current paths in series at DC-1 — at 24 V rated value — at 60 V r	·	
minimum cross-section in main circuit at maximum AC-1 rated value operational current for approx. 200000 operating cycles at AC-4 • at 400 V rated value • at 690 V rated value operational current • at 1 current path at DC-1 — at 24 V rated value — at 60 V rated value — at 110 V rated value — at 120 V rated value — at 220 V rated value — at 440 V rated value — at 440 V rated value — at 600 V rated value • with 2 current paths in series at DC-1 — at 24 V rated value — at 60 V rated value — at 60 V rated value — at 60 V rated value — at 20 V rated value — at 440 V		
operational current for approx. 200000 operating cycles at AC-4		
 at 400 V rated value at 690 V rated value 20 A operational current at 1 current path at DC-1 — at 24 V rated value — at 60 V rated value — at 110 V rated value — at 220 V rated value — at 440 V rated value — at 440 V rated value — at 600 V rated value — at 600 V rated value — at 600 V rated value — at 24 V rated value — at 24 V rated value — at 60 V rated value — at 55 A — at 60 V rated value — at 50 V rated value — at 50 V rated value — at 40 V rated value — at 40 V rated value — at 40 V rated value — at 440 V rated value — at 440 V rated value 	operational current for approx. 200000 operating cycles at	
• at 690 V rated value 20 A operational current • at 1 current path at DC-1 — at 24 V rated value 55 A — at 60 V rated value 4.5 A — at 220 V rated value 1 A — at 440 V rated value 0.4 A — at 600 V rated value 0.25 A • with 2 current paths in series at DC-1 — at 24 V rated value 55 A — at 60 V rated value 55 A — at 20 V rated value 55 A — at 24 V rated value 55 A — at 20 V rated value 45 A — at 220 V rated value 55 A — at 440 V rated value 45 A — at 440 V rated value 55 A — at 440 V rated value 55 A		24.4
operational current • at 1 current path at DC-1		
 at 1 current path at DC-1 at 24 V rated value at 60 V rated value at 110 V rated value at 220 V rated value at 440 V rated value at 600 V rated value at 600 V rated value at 600 V rated value at 24 V rated value at 60 V rated value at 60 V rated value at 110 V rated value at 220 V rated value at 24 V rated value at 110 V rated value at 24 V rated value at 24 V rated value at 110 V rated value at 240 V rated value at 240 V rated value at 240 V rated value 5 A at 440 V rated value 1 A 		20 A
- at 24 V rated value 55 A - at 60 V rated value 23 A - at 110 V rated value 4.5 A - at 220 V rated value 1 A - at 440 V rated value 0.4 A - at 600 V rated value 0.25 A • with 2 current paths in series at DC-1 - at 24 V rated value 55 A - at 60 V rated value 45 A - at 110 V rated value 45 A - at 220 V rated value 55 A - at 220 V rated value 45 A - at 240 V rated value 55 A - at 240 V rated value 1 A	·	
- at 60 V rated value 23 A - at 110 V rated value 4.5 A - at 220 V rated value 1 A - at 440 V rated value 0.4 A - at 600 V rated value 0.25 A • with 2 current paths in series at DC-1 - at 24 V rated value 55 A - at 60 V rated value 45 A - at 110 V rated value 45 A - at 220 V rated value 5 A - at 440 V rated value 1 A	•	55 Δ
- at 110 V rated value 4.5 A - at 220 V rated value 1 A - at 440 V rated value 0.4 A - at 600 V rated value 0.25 A • with 2 current paths in series at DC-1 - at 24 V rated value 55 A - at 60 V rated value 45 A - at 110 V rated value 45 A - at 220 V rated value 5 A - at 440 V rated value 1 A		
 — at 220 V rated value — at 440 V rated value — at 600 V rated value • with 2 current paths in series at DC-1 — at 24 V rated value — at 60 V rated value — at 60 V rated value — at 110 V rated value — at 220 V rated value — at 440 V rated value — at 440 V rated value 		
 — at 440 V rated value — at 600 V rated value • with 2 current paths in series at DC-1 — at 24 V rated value — at 60 V rated value — at 110 V rated value — at 220 V rated value — at 440 V rated value 1 A 		
 — at 600 V rated value ● with 2 current paths in series at DC-1 — at 24 V rated value — at 60 V rated value — at 110 V rated value — at 220 V rated value — at 440 V rated value 1 A 		
 with 2 current paths in series at DC-1 — at 24 V rated value — at 60 V rated value — at 110 V rated value — at 220 V rated value — at 440 V rated value 1 A 		
 at 24 V rated value at 60 V rated value at 110 V rated value at 220 V rated value at 220 V rated value at 440 V rated value 1 A 		
 at 60 V rated value at 110 V rated value at 220 V rated value at 440 V rated value 1 A 	•	55 A
 at 220 V rated value at 440 V rated value 1 A 		
— at 440 V rated value 1 A	— at 110 V rated value	45 A
	— at 220 V rated value	5 A
— at 600 V rated value 0.8 A	— at 440 V rated value	1 A
0.071	— at 600 V rated value	0.8 A

• with 3 current paths in series at DC-1	
— at 24 V rated value	55 A
— at 60 V rated value	55 A
— at 110 V rated value	55 A
— at 220 V rated value	45 A
— at 440 V rated value	2.9 A
— at 600 V rated value	1.4 A
	LHA
at 1 current path at DC-3 at DC-5 at 24 V reted value.	35 A
— at 24 V rated value	
— at 60 V rated value — at 220 V rated value	6 A
	1.4
— at 440 V rated value	0.1 A
— at 600 V rated value	0.06 A
with 2 current paths in series at DC-3 at DC-5	EE A
— at 24 V rated value	55 A
— at 60 V rated value	45 A
— at 110 V rated value	25 A
— at 220 V rated value	5 A
— at 440 V rated value	0.27 A
— at 600 V rated value	0.16 A
with 3 current paths in series at DC-3 at DC-5	
— at 24 V rated value	55 A
— at 60 V rated value	55 A
— at 110 V rated value	55 A
— at 220 V rated value	25 A
— at 440 V rated value	0.6 A
— at 600 V rated value	0.35 A
operating power	
 at AC-2 at 400 V rated value 	22 kW
• at AC-3	
— at 230 V rated value	15 kW
— at 400 V rated value	22 kW
— at 500 V rated value	30 kW
— at 690 V rated value	22 kW
• at AC-3e	
— at 230 V rated value	15 kW
— at 400 V rated value	22 kW
— at 500 V rated value	30 kW
— at 690 V rated value	22 kW
operating power for approx. 200000 operating cycles at AC-	
4	
• at 400 V rated value	12.6 kW
at 690 V rated value	18.2 kW
operating apparent power at AC-6a	
 up to 230 V for current peak value n=20 rated value 	17.2 kVA
 up to 400 V for current peak value n=20 rated value 	29.9 kVA
 up to 500 V for current peak value n=20 rated value 	37.4 kVA
• up to 690 V for current peak value n=20 rated value	28.6 kVA
operating apparent power at AC-6a	
• up to 230 V for current peak value n=30 rated value	11.4 kVA
• up to 400 V for current peak value n=30 rated value	19.9 kVA
• up to 500 V for current peak value n=30 rated value	24.9 kVA
• up to 690 V for current peak value n=30 rated value	28.6 kVA
short-time withstand current in cold operating state up to	
40 °C	
 limited to 1 s switching at zero current maximum 	937 A; Use minimum cross-section acc. to AC-1 rated value
 limited to 5 s switching at zero current maximum 	697 A; Use minimum cross-section acc. to AC-1 rated value
 limited to 10 s switching at zero current maximum 	468 A; Use minimum cross-section acc. to AC-1 rated value
 limited to 30 s switching at zero current maximum 	282 A; Use minimum cross-section acc. to AC-1 rated value
Iimited to 60 s switching at zero current maximum	229 A; Use minimum cross-section acc. to AC-1 rated value
no-load switching frequency	

• at AC	5 000 1/h
operating frequency	
• at AC-1 maximum	1 000 1/h
at AC-2 maximum	600 1/h
at AC-3 maximum	800 1/h
at AC-3e maximum	800 1/h
• at AC-4 maximum	250 1/h
Control circuit/ Control	200 1/11
type of voltage of the control supply voltage	AC
control supply voltage at AC	AU .
• at 50 Hz rated value	110 V
operating range factor control supply voltage rated value of	110 V
magnet coil at AC	
● at 50 Hz	0.8 1.1
apparent pick-up power of magnet coil at AC	
● at 50 Hz	190 VA
inductive power factor with closing power of the coil	
● at 50 Hz	0.72
apparent holding power of magnet coil at AC	
• at 50 Hz	16 VA
inductive power factor with the holding power of the coil	
• at 50 Hz	0.37
closing delay	
• at AC	10 80 ms
opening delay	
• at AC	10 18 ms
arcing time	10 20 ms
control version of the switch operating mechanism	Standard A1 - A2
Auxiliary circuit	
number of NC contacts for auxiliary contacts instantaneous contact	1
number of NO contacts for auxiliary contacts instantaneous contact	1
operational current at AC-12 maximum	10 A
operational current at AC-15	
• at 230 V rated value	10 A
 at 400 V rated value 	3 A
at 400 V rated valueat 500 V rated value	3 A 2 A
• at 500 V rated value	2 A
at 500 V rated value at 690 V rated value	2 A
at 500 V rated value at 690 V rated value operational current at DC-12	2 A 1 A
at 500 V rated value at 690 V rated value operational current at DC-12 at 24 V rated value	2 A 1 A
at 500 V rated value at 690 V rated value operational current at DC-12 at 24 V rated value at 48 V rated value	2 A 1 A 10 A 6 A
at 500 V rated value at 690 V rated value operational current at DC-12 at 24 V rated value at 48 V rated value at 60 V rated value	2 A 1 A 10 A 6 A 6 A
at 500 V rated value at 690 V rated value operational current at DC-12 at 24 V rated value at 48 V rated value at 60 V rated value at 110 V rated value	2 A 1 A 10 A 6 A 6 A 3 A 2 A 1 A
at 500 V rated value at 690 V rated value operational current at DC-12 at 24 V rated value at 48 V rated value at 60 V rated value at 110 V rated value at 125 V rated value	2 A 1 A 10 A 6 A 6 A 3 A 2 A
at 500 V rated value at 690 V rated value operational current at DC-12 at 24 V rated value at 48 V rated value at 60 V rated value at 110 V rated value at 125 V rated value at 220 V rated value	2 A 1 A 10 A 6 A 6 A 3 A 2 A 1 A
at 500 V rated value at 690 V rated value operational current at DC-12 at 24 V rated value at 48 V rated value at 60 V rated value at 110 V rated value at 125 V rated value at 220 V rated value at 600 V rated value	2 A 1 A 10 A 6 A 6 A 3 A 2 A 1 A 0.15 A
at 500 V rated value at 690 V rated value operational current at DC-12 at 24 V rated value at 48 V rated value at 60 V rated value at 110 V rated value at 125 V rated value at 220 V rated value at 600 V rated value at 600 V rated value at 64 V rated value at 64 V rated value at 64 V rated value operational current at DC-13 at 24 V rated value at 48 V rated value	2 A 1 A 10 A 6 A 6 A 3 A 2 A 1 A 0.15 A
at 500 V rated value at 690 V rated value operational current at DC-12 at 24 V rated value at 48 V rated value at 60 V rated value at 110 V rated value at 125 V rated value at 220 V rated value at 600 V rated value at 600 V rated value at 60 V rated value at 600 V rated value operational current at DC-13 at 24 V rated value at 48 V rated value at 60 V rated value at 60 V rated value at 60 V rated value	2 A 1 A 10 A 6 A 6 A 3 A 2 A 1 A 0.15 A
at 500 V rated value at 690 V rated value operational current at DC-12 at 24 V rated value at 48 V rated value at 60 V rated value at 110 V rated value at 125 V rated value at 220 V rated value at 600 V rated value at 600 V rated value at 600 V rated value operational current at DC-13 at 24 V rated value at 48 V rated value at 60 V rated value at 60 V rated value at 60 V rated value at 110 V rated value	2 A 1 A 10 A 6 A 6 A 3 A 2 A 1 A 0.15 A 10 A 2 A 2 A 1 A
at 500 V rated value at 690 V rated value operational current at DC-12 at 24 V rated value at 48 V rated value at 60 V rated value at 110 V rated value at 125 V rated value at 220 V rated value at 600 V rated value at 600 V rated value operational current at DC-13 at 24 V rated value at 48 V rated value at 60 V rated value at 110 V rated value at 110 V rated value at 125 V rated value at 125 V rated value	2 A 1 A 10 A 6 A 6 A 3 A 2 A 1 A 0.15 A 10 A 2 A 2 A 1 A 0.9 A
at 500 V rated value at 690 V rated value operational current at DC-12 at 24 V rated value at 48 V rated value at 110 V rated value at 125 V rated value at 600 V rated value at 24 V rated value at 24 V rated value at 24 V rated value at 48 V rated value at 60 V rated value at 110 V rated value at 110 V rated value at 110 V rated value at 125 V rated value at 220 V rated value	2 A 1 A 10 A 6 A 6 A 3 A 2 A 1 A 0.15 A 10 A 2 A 2 A 1 A 0.9 A 0.3 A
at 500 V rated value at 690 V rated value operational current at DC-12 at 24 V rated value at 48 V rated value at 60 V rated value at 110 V rated value at 125 V rated value at 600 V rated value at 600 V rated value at 600 V rated value operational current at DC-13 at 24 V rated value at 48 V rated value at 60 V rated value at 110 V rated value at 110 V rated value at 125 V rated value	2 A 1 A 10 A 6 A 6 A 3 A 2 A 1 A 0.15 A 10 A 2 A 2 A 2 A 1 A 0.9 A 0.3 A 0.1 A
at 500 V rated value at 690 V rated value operational current at DC-12 at 24 V rated value at 48 V rated value at 60 V rated value at 125 V rated value at 220 V rated value at 600 V rated value at 600 V rated value at 24 V rated value operational current at DC-13 at 24 V rated value at 48 V rated value at 48 V rated value at 110 V rated value at 110 V rated value at 125 V rated value at 600 V rated value at 600 V rated value contact reliability of auxiliary contacts	2 A 1 A 10 A 6 A 6 A 3 A 2 A 1 A 0.15 A 10 A 2 A 2 A 1 A 0.9 A 0.3 A
at 500 V rated value at 690 V rated value operational current at DC-12 at 24 V rated value at 48 V rated value at 60 V rated value at 110 V rated value at 125 V rated value at 220 V rated value at 600 V rated value operational current at DC-13 at 24 V rated value at 48 V rated value at 60 V rated value at 60 V rated value at 110 V rated value at 60 V rated value at 60 V rated value at 60 V rated value at 125 V rated value at 600 V rated value at 600 V rated value at 600 V rated value contact reliability of auxiliary contacts UL/CSA ratings	2 A 1 A 10 A 6 A 6 A 3 A 2 A 1 A 0.15 A 10 A 2 A 2 A 2 A 1 A 0.9 A 0.3 A 0.1 A
at 500 V rated value at 690 V rated value operational current at DC-12 at 24 V rated value at 48 V rated value at 60 V rated value at 110 V rated value at 125 V rated value at 600 V rated value at 600 V rated value at 600 V rated value operational current at DC-13 at 24 V rated value at 48 V rated value at 60 V rated value at 60 V rated value at 110 V rated value at 110 V rated value at 125 V rated value at 125 V rated value at 120 V rated value cat 125 V rated value at 125 V rated value contact reliability of auxiliary contacts UL/CSA ratings full-load current (FLA) for 3-phase AC motor	2 A 1 A 10 A 6 A 6 A 3 A 2 A 1 A 0.15 A 10 A 2 A 2 A 1 A 0.9 A 0.3 A 0.1 A 1 faulty switching per 100 million (17 V, 1 mA)
at 500 V rated value at 690 V rated value operational current at DC-12 at 24 V rated value at 48 V rated value at 60 V rated value at 110 V rated value at 125 V rated value at 600 V rated value at 600 V rated value operational current at DC-13 at 24 V rated value at 48 V rated value at 60 V rated value at 110 V rated value at 110 V rated value at 125 V rated value at 120 V rated value at 110 V rated value at 110 V rated value at 125 V rated value at 127 V rated value at 128 V rated value at 129 V rated value at 1480 V rated value	1 A 10 A 6 A 6 A 3 A 2 A 1 A 0.15 A 10 A 2 A 2 A 1 A 0.9 A 0.3 A 0.1 A 1 faulty switching per 100 million (17 V, 1 mA)
at 500 V rated value at 690 V rated value operational current at DC-12 at 24 V rated value at 48 V rated value at 60 V rated value at 110 V rated value at 125 V rated value at 600 V rated value at 600 V rated value at 600 V rated value operational current at DC-13 at 24 V rated value at 48 V rated value at 60 V rated value at 60 V rated value at 110 V rated value at 110 V rated value at 125 V rated value at 125 V rated value at 120 V rated value cat 125 V rated value at 125 V rated value contact reliability of auxiliary contacts UL/CSA ratings full-load current (FLA) for 3-phase AC motor	2 A 1 A 10 A 6 A 6 A 3 A 2 A 1 A 0.15 A 10 A 2 A 2 A 1 A 0.9 A 0.3 A 0.1 A 1 faulty switching per 100 million (17 V, 1 mA)

6 1 1 1 10 10	
for single-phase AC motor	
— at 110/120 V rated value	3 hp
— at 230 V rated value	10 hp
• for 3-phase AC motor	
— at 200/208 V rated value	15 hp
— at 220/230 V rated value	15 hp
— at 460/480 V rated value	40 hp
— at 575/600 V rated value	50 hp
contact rating of auxiliary contacts according to UL	A600 / P600
Short-circuit protection	
design of the miniature circuit breaker for short-circuit protection of the auxiliary circuit up to 230 V	C characteristic: 10 A; 0.4 kA
design of the fuse link	
 for short-circuit protection of the main circuit 	
— with type of coordination 1 required	gG: 160 A (690 V, 100 kA), aM: 80 A (690 V, 100 kA), BS88: 125 A (415 V, 80 kA)
for short-circuit protection of the auxiliary switch required	gG: 10 A (500 V, 1 kA)
Installation/ mounting/ dimensions	
mounting position	+/-180° rotation possible on vertical mounting surface; can be tilted forward and backward by +/- 22.5° on vertical mounting surface
fastening method side-by-side mounting	Yes
fastening method	screw and snap-on mounting onto 35 mm DIN rail according to DIN EN 60715
height	114 mm
width	55 mm
depth	130 mm
required spacing	
with side-by-side mounting	
— forwards	10 mm
— upwards	10 mm
— downwards	10 mm
— at the side	0 mm
 for grounded parts 	
— forwards	10 mm
— upwards	10 mm
— at the side	6 mm
— downwards	10 mm
• for live parts	
— forwards	10 mm
— upwards	10 mm
— downwards	10 mm
— at the side	6 mm
Connections/ Terminals	
type of electrical connection	
for main current circuit	screw-type terminals
for auxiliary and control circuit	screw-type terminals
at contactor for auxiliary contacts	Screw-type terminals
• of magnet coil	Screw-type terminals
type of connectable conductor cross-sections	,,
• for main contacts	
— solid or stranded	2x (1 35 mm²), 1x (1 50 mm²)
finely stranded with core end processing	2x (1 25 mm²), 1x (1 35 mm²)
for AWG cables for main contacts	2x (18 2), 1x (18 1)
connectable conductor cross-section for main contacts	(· · · - p, · · · (· - · · · ·)
finely stranded with core end processing	1 35 mm²
connectable conductor cross-section for auxiliary contacts	
solid or stranded	0.5 2.5 mm²
finely stranded with core end processing	0.5 2.5 mm ²
type of connectable conductor cross-sections	0.0 £.0 IIIII
<u> </u>	
for auxiliary contacts colid or stranded.	2v (0 F 1 F mm²) 2v (0 7F 2 F mm²)
— solid or stranded	2x (0.5 1.5 mm²), 2x (0.75 2.5 mm²) 2x (0.5 1.5 mm²), 2x (0.75 2.5 mm²)
 finely stranded with core end processing 	

• for AWG cables for auxiliary contacts	2x (20 16), 2x (18 14)
AWG number as coded connectable conductor cross section	
• for main contacts	18 1
 for auxiliary contacts 	20 14
Safety related data	
product function	
 mirror contact according to IEC 60947-4-1 	Yes
 positively driven operation according to IEC 60947-5-1 	No
suitable for safety function	Yes
suitability for use safety-related switching OFF	Yes
service life maximum	20 a
test wear-related service life necessary	Yes
proportion of dangerous failures	
 with low demand rate according to SN 31920 	40 %
 with high demand rate according to SN 31920 	73 %
B10 value with high demand rate according to SN 31920	1 000 000
failure rate [FIT] with low demand rate according to SN 31920	100 FIT
ISO 13849	
device type according to ISO 13849-1	3
overdimensioning according to ISO 13849-2 necessary	Yes
IEC 61508	
safety device type according to IEC 61508-2	Type A
Electrical Safety	
protection class IP on the front according to IEC 60529	IP20
touch protection on the front according to IEC 60529	finger-safe, for vertical contact from the front
Approvals Certificates	
General Product Approval	









<u>KC</u>



EMV Test Certificates Marine / Shipping



Type Test Certificates/Test Report

Special Test Certificate







Marine / Shipping other









Confirmation

Confirmation

Railway Dangerous goods Environment

Special Test Certificate

Transport Information



Environmental Confirmations

Further information

Information on the packaging

https://support.industry.siemens.com/cs/ww/en/view/109813875

Information- and Downloadcenter (Catalogs, Brochures,...)

https://www.siemens.com/ic10

Industry Mall (Online ordering system)

https://mall.industry.siemens.com/mall/en/en/Catalog/product?mlfb=3RT2036-1AF00

Cax online generator

 $\underline{http://support.automation.siemens.com/WW/CAXorder/default.aspx?lang=en\&mlfb=3RT2036-1AF00}$

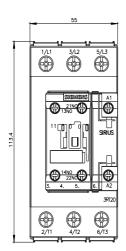
Service&Support (Manuals, Certificates, Characteristics, FAQs,...) https://support.industry.siemens.com/cs/ww/en/ps/3RT2036-1AF00

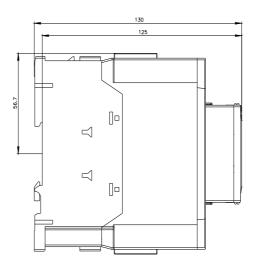
Image database (product images, 2D dimension drawings, 3D models, device circuit diagrams, EPLAN macros, ...)

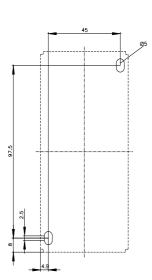
http://www.automation.siemens.com/bilddb/cax_de.aspx?mlfb=3RT2036-1AF00&lang=en

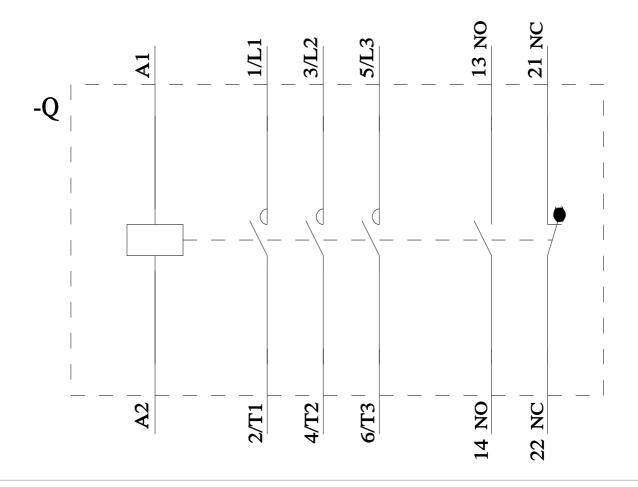
Characteristic: Tripping characteristics, I2t, Let-through current

Further characteristics (e.g. electrical endurance, switching frequency)
http://www.automation.siemens.com/bilddb/index.aspx?view=Search&mlfb=3RT2036-1AF00&objecttype=14&gridview=view1









last modified: 4/17/2025 🖸