SIEMENS

Data sheet 3RV2041-4KA10



Circuit breaker size S3 for motor protection, CLASS 10 A-release 57...75 A N-release 975 A screw terminal Standard switching capacity





product brand name	SIRIUS
product designation	Circuit breaker
design of the product	For motor protection
product type designation	3RV2
General technical data	
size of the circuit-breaker	S3
size of contactor can be combined company-specific	S3
product extension auxiliary switch	Yes
power loss [W] for rated value of the current	
 at AC in hot operating state 	38 W
at AC in hot operating state per pole	12.7 W
insulation voltage with degree of pollution 3 at AC rated value	1 000 V
surge voltage resistance rated value	8 kV
shock resistance according to IEC 60068-2-27	25g / 11 ms Sinus
mechanical service life (operating cycles)	
 of the main contacts typical 	25 000
of auxiliary contacts typical	25 000
electrical endurance (operating cycles) typical	25 000
reference code according to IEC 81346-2	Q
Substance Prohibitance (Date)	03/01/2017
SVHC substance name	Lead - 7439-92-1
Weight	2.235 kg
Ambient conditions	
installation altitude at height above sea level maximum	2 000 m
ambient temperature	
 during operation 	-20 +60 °C
during storage	-50 +80 °C
during transport	-50 +80 °C
relative humidity during operation	10 95 %
Environmental footprint	
Environmental Product Declaration(EPD)	Yes
global warming potential [CO2 eq] total	283.24 kg
global warming potential [CO2 eq] during manufacturing	18.5 kg
global warming potential [CO2 eq] during sales	1.24 kg
global warming potential [CO2 eq] during operation	265 kg
global warming potential [CO2 eq] after end of life	-1.5 kg
Siemens Eco Profile (SEP)	Siemens EcoTech

Main circuit	
number of poles for main current circuit	3
adjustable current response value current of the current- dependent overload release	57 75 A
type of voltage for main current circuit	AC
operating voltage	
rated value	20 690 V
at AC-3 rated value maximum	690 V
at AC-3e rated value maximum	690 V
operating frequency rated value	50 60 Hz
operational current rated value	75 A
operational current	
at AC-3 at 400 V rated value	75 A
at AC-3e at 400 V rated value	75 A
operating power	
• at AC-3	
— at 230 V rated value	22 kW
— at 400 V rated value	37 kW
— at 500 V rated value	45 kW
— at 690 V rated value	55 kW
• at AC-3e	
— at 230 V rated value	22 kW
— at 400 V rated value	37 kW
— at 500 V rated value	45 kW
— at 690 V rated value	55 kW
operating frequency	
• at AC-3 maximum	15 1/h
at AC-3e maximum	15 1/h
Auxiliary circuit	10 IIII
type of voltage for auxiliary and control circuit	AC/DC
number of NC contacts for auxiliary contacts	0
number of NO contacts for auxiliary contacts	0
number of CO contacts for auxiliary contacts	0
Protective and monitoring functions	
product function	
ground fault detection	No
phase failure detection	Yes
trip class	
•	CLASS 10
design of the overload release	thermal
design of the overload release maximum short-circuit current breaking capacity (Icu)	thermal
design of the overload release maximum short-circuit current breaking capacity (Icu) • at AC at 240 V rated value	thermal 100 kA
design of the overload release maximum short-circuit current breaking capacity (Icu) • at AC at 240 V rated value • at AC at 400 V rated value	thermal 100 kA 65 kA
design of the overload release maximum short-circuit current breaking capacity (Icu) • at AC at 240 V rated value • at AC at 400 V rated value • at AC at 500 V rated value	thermal 100 kA 65 kA 8 kA
design of the overload release maximum short-circuit current breaking capacity (Icu) • at AC at 240 V rated value • at AC at 400 V rated value • at AC at 500 V rated value • at AC at 690 V rated value	thermal 100 kA 65 kA
design of the overload release maximum short-circuit current breaking capacity (Icu) • at AC at 240 V rated value • at AC at 400 V rated value • at AC at 500 V rated value • at AC at 690 V rated value operating short-circuit current breaking capacity (Ics) at AC	thermal 100 kA 65 kA 8 kA 5 kA
design of the overload release maximum short-circuit current breaking capacity (Icu) • at AC at 240 V rated value • at AC at 400 V rated value • at AC at 500 V rated value • at AC at 690 V rated value operating short-circuit current breaking capacity (Ics) at AC • at 240 V rated value	thermal 100 kA 65 kA 8 kA 5 kA
design of the overload release maximum short-circuit current breaking capacity (Icu) • at AC at 240 V rated value • at AC at 400 V rated value • at AC at 500 V rated value • at AC at 690 V rated value operating short-circuit current breaking capacity (Ics) at AC • at 240 V rated value • at 400 V rated value	thermal 100 kA 65 kA 8 kA 5 kA
design of the overload release maximum short-circuit current breaking capacity (Icu) • at AC at 240 V rated value • at AC at 400 V rated value • at AC at 500 V rated value • at AC at 690 V rated value operating short-circuit current breaking capacity (Ics) at AC • at 240 V rated value • at 400 V rated value • at 500 V rated value • at 500 V rated value	thermal 100 kA 65 kA 8 kA 5 kA 100 kA 30 kA
design of the overload release maximum short-circuit current breaking capacity (Icu) • at AC at 240 V rated value • at AC at 500 V rated value • at AC at 500 V rated value • at AC at 690 V rated value operating short-circuit current breaking capacity (Ics) at AC • at 240 V rated value • at 400 V rated value • at 500 V rated value • at 690 V rated value • at 690 V rated value	thermal 100 kA 65 kA 8 kA 5 kA 100 kA 30 kA 4 kA 3 kA
design of the overload release maximum short-circuit current breaking capacity (Icu) • at AC at 240 V rated value • at AC at 500 V rated value • at AC at 500 V rated value • at AC at 690 V rated value operating short-circuit current breaking capacity (Ics) at AC • at 240 V rated value • at 400 V rated value • at 500 V rated value • at 690 V rated value response value current of instantaneous short-circuit trip unit	thermal 100 kA 65 kA 8 kA 5 kA 100 kA 30 kA
design of the overload release maximum short-circuit current breaking capacity (Icu) • at AC at 240 V rated value • at AC at 400 V rated value • at AC at 500 V rated value • at AC at 690 V rated value operating short-circuit current breaking capacity (Ics) at AC • at 240 V rated value • at 400 V rated value • at 500 V rated value • at 690 V rated value response value current of instantaneous short-circuit trip unit UL/CSA ratings	thermal 100 kA 65 kA 8 kA 5 kA 100 kA 30 kA 4 kA 3 kA
design of the overload release maximum short-circuit current breaking capacity (Icu) • at AC at 240 V rated value • at AC at 500 V rated value • at AC at 500 V rated value • at AC at 690 V rated value operating short-circuit current breaking capacity (Ics) at AC • at 240 V rated value • at 400 V rated value • at 500 V rated value • at 690 V rated value response value current of instantaneous short-circuit trip unit UL/CSA ratings full-load current (FLA) for 3-phase AC motor	thermal 100 kA 65 kA 8 kA 5 kA 100 kA 30 kA 4 kA 3 kA 975 A
design of the overload release maximum short-circuit current breaking capacity (Icu) • at AC at 240 V rated value • at AC at 500 V rated value • at AC at 500 V rated value • at AC at 690 V rated value operating short-circuit current breaking capacity (Ics) at AC • at 240 V rated value • at 400 V rated value • at 500 V rated value • at 690 V rated value response value current of instantaneous short-circuit trip unit UL/CSA ratings full-load current (FLA) for 3-phase AC motor • at 480 V rated value	thermal 100 kA 65 kA 8 kA 5 kA 100 kA 30 kA 4 kA 3 kA 975 A
design of the overload release maximum short-circuit current breaking capacity (Icu) • at AC at 240 V rated value • at AC at 500 V rated value • at AC at 500 V rated value • at AC at 690 V rated value operating short-circuit current breaking capacity (Ics) at AC • at 240 V rated value • at 400 V rated value • at 500 V rated value • at 690 V rated value response value current of instantaneous short-circuit trip unit UL/CSA ratings full-load current (FLA) for 3-phase AC motor • at 480 V rated value • at 600 V rated value	thermal 100 kA 65 kA 8 kA 5 kA 100 kA 30 kA 4 kA 3 kA 975 A
design of the overload release maximum short-circuit current breaking capacity (Icu) • at AC at 240 V rated value • at AC at 400 V rated value • at AC at 500 V rated value • at AC at 690 V rated value operating short-circuit current breaking capacity (Ics) at AC • at 240 V rated value • at 400 V rated value • at 500 V rated value • at 690 V rated value response value current of instantaneous short-circuit trip unit UL/CSA ratings full-load current (FLA) for 3-phase AC motor • at 480 V rated value • at 600 V rated value • at 600 V rated value value value current (FLA) for 3-phase AC motor	thermal 100 kA 65 kA 8 kA 5 kA 100 kA 30 kA 4 kA 3 kA 975 A
design of the overload release maximum short-circuit current breaking capacity (Icu) • at AC at 240 V rated value • at AC at 400 V rated value • at AC at 500 V rated value • at AC at 690 V rated value operating short-circuit current breaking capacity (Ics) at AC • at 240 V rated value • at 400 V rated value • at 500 V rated value • at 690 V rated value response value current of instantaneous short-circuit trip unit UL/CSA ratings full-load current (FLA) for 3-phase AC motor • at 480 V rated value • at 600 V rated value	thermal 100 kA 65 kA 8 kA 5 kA 100 kA 30 kA 4 kA 3 kA 975 A
design of the overload release maximum short-circuit current breaking capacity (Icu) • at AC at 240 V rated value • at AC at 500 V rated value • at AC at 500 V rated value • at AC at 690 V rated value operating short-circuit current breaking capacity (Ics) at AC • at 240 V rated value • at 400 V rated value • at 500 V rated value • at 690 V rated value response value current of instantaneous short-circuit trip unit UL/CSA ratings full-load current (FLA) for 3-phase AC motor • at 480 V rated value • at 600 V rated value yielded mechanical performance [hp] • for single-phase AC motor — at 110/120 V rated value	thermal 100 kA 65 kA 8 kA 5 kA 100 kA 30 kA 4 kA 3 kA 975 A 75 A 75 A
design of the overload release maximum short-circuit current breaking capacity (Icu) • at AC at 240 V rated value • at AC at 500 V rated value • at AC at 690 V rated value • at AC at 690 V rated value operating short-circuit current breaking capacity (Ics) at AC • at 240 V rated value • at 400 V rated value • at 690 V rated value • at 690 V rated value response value current of instantaneous short-circuit trip unit UL/CSA ratings full-load current (FLA) for 3-phase AC motor • at 480 V rated value • at 600 V rated value yielded mechanical performance [hp] • for single-phase AC motor — at 110/120 V rated value — at 230 V rated value	thermal 100 kA 65 kA 8 kA 5 kA 100 kA 30 kA 4 kA 3 kA 975 A
design of the overload release maximum short-circuit current breaking capacity (Icu) • at AC at 240 V rated value • at AC at 500 V rated value • at AC at 690 V rated value • at AC at 690 V rated value operating short-circuit current breaking capacity (Ics) at AC • at 240 V rated value • at 400 V rated value • at 690 V rated value • at 690 V rated value response value current of instantaneous short-circuit trip unit UL/CSA ratings full-load current (FLA) for 3-phase AC motor • at 480 V rated value • at 600 V rated value vielded mechanical performance [hp] • for single-phase AC motor — at 110/120 V rated value — at 230 V rated value • for 3-phase AC motor	thermal 100 kA 65 kA 8 kA 5 kA 100 kA 30 kA 4 kA 3 kA 975 A 75 A 75 A 75 hp
design of the overload release maximum short-circuit current breaking capacity (Icu) • at AC at 240 V rated value • at AC at 500 V rated value • at AC at 500 V rated value • at AC at 690 V rated value operating short-circuit current breaking capacity (Ics) at AC • at 240 V rated value • at 400 V rated value • at 690 V rated value • at 690 V rated value response value current of instantaneous short-circuit trip unit UL/CSA ratings full-load current (FLA) for 3-phase AC motor • at 480 V rated value • at 600 V rated value yielded mechanical performance [hp] • for single-phase AC motor — at 110/120 V rated value — at 230 V rated value	thermal 100 kA 65 kA 8 kA 5 kA 100 kA 30 kA 4 kA 3 kA 975 A 75 A 75 A

at 460/480 V rated value	60 hp
— at 460/480 V rated value— at 575/600 V rated value	60 hp 75 hp
	75 lip
Short-circuit protection	· ·
product function short circuit protection	Yes
design of the short-circuit trip	magnetic
Installation/ mounting/ dimensions	
mounting position	any
fastening method	screw and snap-on mounting onto 35 mm DIN rail according to DIN EN 60715
height	165 mm
width	70 mm
depth	176 mm
required spacing	
 with side-by-side mounting at the side 	0 mm
 for grounded parts at 400 V 	
— downwards	70 mm
— upwards	70 mm
— at the side	10 mm
● for live parts at 400 V	
— downwards	70 mm
— upwards	70 mm
— at the side	10 mm
• for grounded parts at 500 V	
— downwards	110 mm
— upwards	110 mm
— at the side	10 mm
 for live parts at 500 V 	
— downwards	110 mm
— upwards	110 mm
— at the side	10 mm
 for grounded parts at 690 V 	
— downwards	150 mm
— upwards	150 mm
— at the side	30 mm
 for live parts at 690 V 	
— downwards	150 mm
— upwards	150 mm
— at the side	30 mm
Connections/ Terminals	
type of electrical connection	
for main current circuit	screw-type terminals
arrangement of electrical connectors for main current circuit	Top and bottom
type of connectable conductor cross-sections	
for main contacts	
— solid	2x (2.5 16 mm²)
— solid or stranded	2x (2,5 50 mm²), 1x (10 70 mm²)
 finely stranded with core end processing 	2x (2.5 35 mm²), 1x (2.5 50 mm²)
 finely stranded without core end processing 	2x (10 35 mm²), 1x (10 50 mm²)
tightening torque	
for main contacts for ring cable lug	4.5 6 N·m
outer diameter of the usable ring cable lug maximum	19 mm
tightening torque	
for main contacts with screw-type terminals	4.5 6 N·m
Safety related data	
	
product function suitable for safety function	Yes
product function suitable for safety function suitability for use	Yes
· · · · · · · · · · · · · · · · · · ·	Yes
suitability for use	
suitability for use • safety-related switching on	No
suitability for use safety-related switching on safety-related switching OFF	No Yes

 with low demand rate according to SN 31920 	40 %
 with high demand rate according to SN 31920 	50 %
B10 value with high demand rate according to SN 31920	5 000
failure rate [FIT] with low demand rate according to SN 31920	50 FIT
ISO 13849	
device type according to ISO 13849-1	3
overdimensioning according to ISO 13849-2 necessary	Yes
IEC 61508	
safety device type according to IEC 61508-2	Type A
T1 value	
 for proof test interval or service life according to IEC 61508 	10 a
Electrical Safety	
protection class IP on the front according to IEC 60529	IP20
touch protection on the front according to IEC 60529	finger-safe, for vertical contact from the front
Display	
display version for switching status	Handle
Approvals Certificates	

General Product Approval









<u>KC</u>



General Product Approval

For use in hazardous locations

Test Certificates

Marine / Shipping

BIS CRS



IECEx



Special Test Certificate

Type Test Certificates/Test Report



Marine / Shipping











Miscellaneous

other

other

Railway

Environment

Confirmation



Special Test Certificate

Confirmation



Siemens EcoTech



Environment

Environmental Confirmations

Further information

Information on the packaging

https://support.industry.siemens.com/cs/ww/en/view/109813875

Information- and Downloadcenter (Catalogs, Brochures,...)

https://www.siemens.com/ic10

Industry Mall (Online ordering system)

https://mall.industry.siemens.com/mall/en/en/Catalog/product?mlfb=3RV2041-4KA10

Cax online generator

http://support.automation.siemens.com/WW/CAXorder/default.aspx?lang=en&mlfb=3RV2041-4KA10

Service&Support (Manuals, Certificates, Characteristics, FAQs,...)

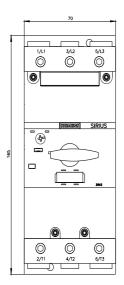
https://support.industry.siemens.com/cs/ww/en/ps/3RV2041-4KA10

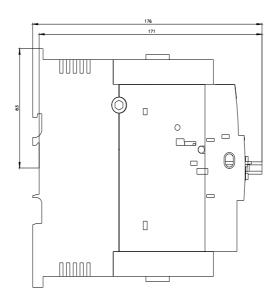
Image database (product images, 2D dimension drawings, 3D models, device circuit diagrams, EPLAN macros, ...) http://www.automation.siemens.com/bilddb/cax_de.aspx?mlfb=3RV2041-4KA10&lang=en


Characteristic: Tripping characteristics, I2t, Let-through current https://support.industry.siemens.com/cs/ww/en/ps/3RV2041-4KA10/char

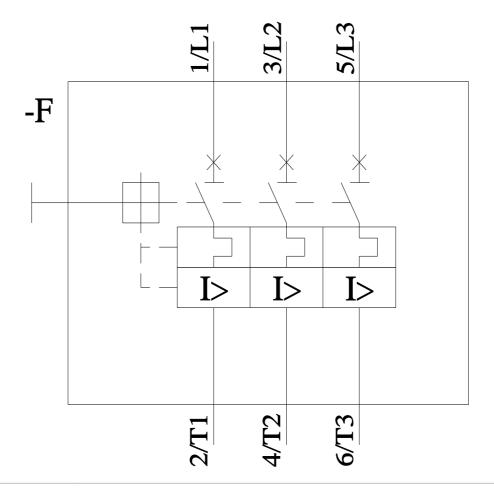
Further characteristics (e.g. electrical endurance, switching frequency)

earch&mlfb=3RV2041-4KA10&objecttype=14&gridview=view1









last modified: 5/16/2025 🖸